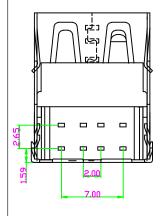
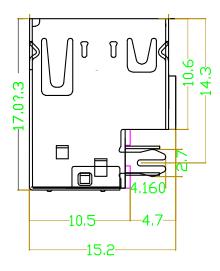
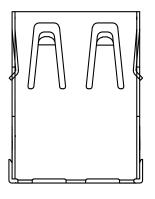
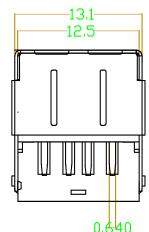
Kinghelm[®]

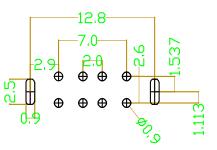


-13.1--12.5-









Characteristics:

1.Rated Current:1.5 AMP at 250V AC

Rated Voltage:30V

2.Insulation Resistance:Minimum 1000M

3. Contact Resistance: Maximum 30m

4. Withstanding Voltage Strength: 500V AC

5.Temperature Range:-20 ~60°C

6.Insertion Force≤35N

7.Extraction Force ≥ 10N

Remarks:

- 1. There must not be loose, deformation phenomenon.
- 2.Pin must not be bent or deformed.
- 3. Environmental requirements: EU environmental protection
- 4. With" ____ "for the first piece of inspection size

RECOMMENDED P.C.B PATTBRN LAY OUT 5.With ____ "for the first piece and process inspection size

Straight Edge

Manufacture DWG			Shenzhen Kinghelm Electronics Co., Ltd					www.kinghelm.net				
Tolerance Otherwise		Unless	KH-2AF90CB-17				0755-83044319					
	.X±0.15	X.±5*	Date	DATE	Unit	ММ	Drawing	Drawing	DWG No.	DWGNO.		
	.xx±0.05	.X±2°	Checked	Checked	Scale	1:1	Design	Design	Name	Double layer sir 10.5 straight ed		
	.XXX±0.02	.XX±1°	Approved	Approved	View	⊕⊖			Ver	VER	Sheet	PG1